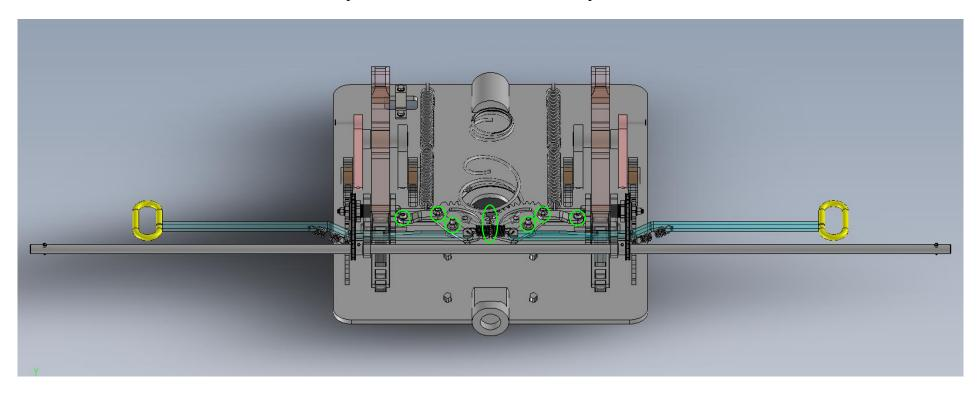




Lubrication schedule for Railcar Trailer Hitch 80800 / 80800-Z

1. Lubrication schedule for the initial operation and maintenance of the base plate of Railcar Trailer Hitch 80800 / 80800-Z



The marked areas are to be sprayed with spray oil during initial operation and maintenance. Following this, lubricating oil is suggested. > see table on page 4


Created by: .F.Farke Created on: 21/08/2013 Amended by: N.Wiener

Amended on: 26/03/2021





Lubrication schedule for Railcar Trailer Hitch 80800 / 80800-Z



Chains may be sprayed with a chain spray. CAUTION: DO NOT APPLY GREASE!

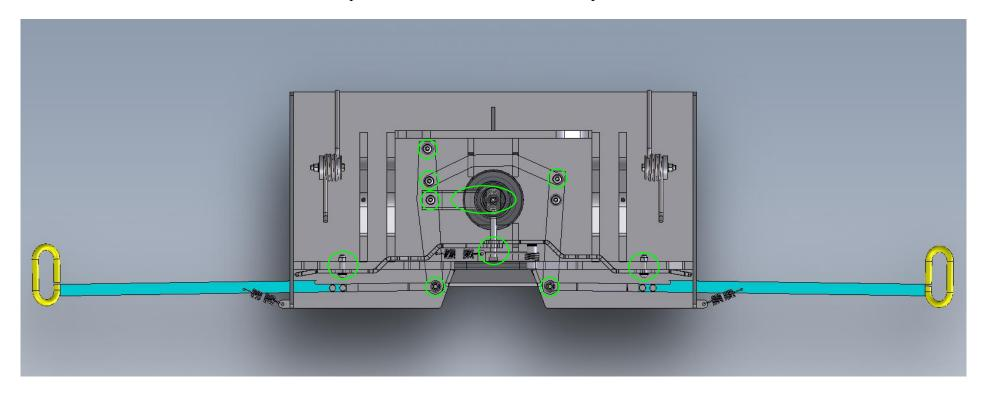
Created by: .F.Farke Created on: 21/08/2013 Amended by: N.Wiener Amended on: 26/03/2021





Lubrication schedule for Railcar Trailer Hitch 80800 / 80800-Z

2. Lubrication schedule for the initial operation and maintenance of the base plate of Railcar Trailer Hitch 80800 / 80800-Z



The marked areas are to be sprayed with spray oil during initial operation and maintenance. Following this, lubricating oil is suggested. > see table on page 4

Created by: .F.Farke
Created on: 21/08/2013
Amended by: N.Wiener
Amended on: 26/03/2021





Lubrication schedule for Railcar Trailer Hitch 80800 / 80800-Z

Recommended lubricants:

- ➤ Tunap Tungrease CS-2 (is no longer produced new)
 - o Replacement with Tunap Tungrease CP-2/50
- ➤ WEM 40
- L-AN 68 lubrication oil

Created by: .F.Farke Created on: 21/08/2013 Amended by: N.Wiener Amended on: 26/03/2021